

CERABALL SERIES

Hybrid Bearing Units for Special Environments



The Ceraball series exhibits extremely high antiabrasion qualities and offers remarkably stable performance in the most severe environments.

In 1984, for the first time in Japan, FYH succeeded in the production of total ceramic bearings from start-to-finish production of raw materials. Since that time, user feedback has confirmed that this series has proven itself as the ultimate choice for a multitude of special operating environments. After more than two decades of continual development, this series has been evaluated as "the most reliable maintenance-free bearing" for any industry, and it has evolved to include a variety of options to satisfy many specific needs.

The ceramic balls and precision inner and outer rings of the Ceraball bearing demonstrate excellent wear resistance and provide longevity and stable performance in applications where temperature extremes, high speed, torque, and corrosion are factors.

Ceraball features

OReduced maintenance costs

Re-lubrication intervals can be significantly extended or eliminated altogether.

OGreen bearings

Excessive grease discharge can be eliminated thereby contributing to a cleaner environment.

OIndependent operation

Supplementary items such as cooling devices and automatic grease replenishment systems can be eliminated.

○Low friction

Low friction operation reduces the amount of energy required thereby saving electricity and money.

OHigh stress resistance

The threat of shattering from foreign matter incursion is greatly reduced which creates a safer working environment.

Non-conductive

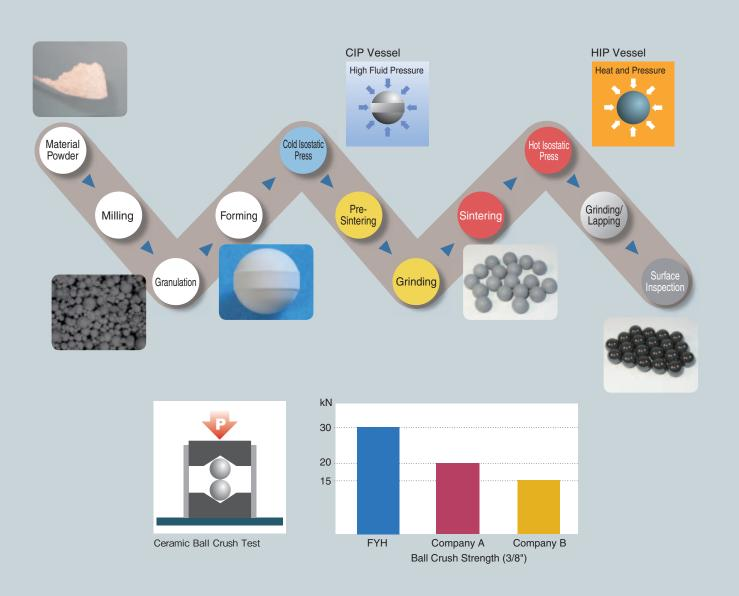
Electric arcing is eliminated.

Ceramic bearing material of the FYH-SN series



Material property of FYH-SN	FYH-SN	Bearing steel
Heat resistance (temperature, °C)	800	180
Density (g/cm ³)	3.2	7.8
Bending strength (MPa)	1200	≧2500
Hardness (Hv)	1400 or more	750
YANG's modulus of elasticity (GPa)	320	210
Coefficient of thermal expansion (x 10 $^{\rm 6}/$ $^{\circ}C)$	3.3	12.5
Fracture toughness (MPa·m1/2)	6.0 or more	18

FYH. silicon nitride ball production process



FYH has established a superior production process from mixing ingredients to molding, sintering, and processing. Compared with silicon nitride balls produced by other manufacturers, we are proud of the overwhelming high strength of the Ceraball, and we can promise consistently high quality, better product performance, and longer life.

Maintenance cost reduction example on a heat-treatment furnace

Heat treatment furnace





The standard unit is re-lubricated with hightemperature grease every day and completely changed every six months.



The Ceraball unit operates for three years without re-lubrication.

Ceraball selection chart

Bearing units

Bearings











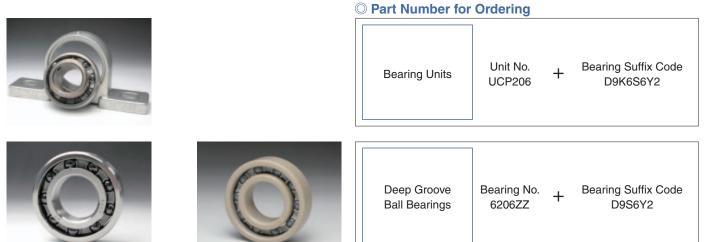
Y1 type

Y2 type

Y3 type

0	perating	Туре	Bearing	Specifications						
E	nvironment	турс	Suffix Čode	Inner/Outer Ring	Ball	Retainer	Lubricant Type			
	Max Operating Temperature 180° C (356° F)	Y1	D9K6 <mark>Y1</mark>	High-carbon chromium bearing steel	FYH-SN Silicon nitride ceramic	Stainless steel or Steel Corrugated retainer	Grease fluorochemical			
High Temp	Max Operating Temperature 230° C (446° F)	Y2	D9K6S6 <mark>Y2</mark>	Martensitic	FYH-SN	Stainless steel	Grease fluorochemical			
Ĩ	Max Operating Temperature 260° C (500° F)	Y2	D9P4S6 <mark>Y2</mark>	stainless steel	Silicon nitride ceramic	Corrugated retainer				
	Max Operating Temperature 450° C (842° F)	Y3	S6Y3	Martensitic stainless steel	FYH-SN Silicon nitride ceramic					
Speed	Ambient Atmospheric Conditions	ospheric Y1 D7(LS)S5		High-carbon chromium bearing steel	FYH-SN Silicon nitride ceramic	Stainless steel or Steel Corrugated retainer	Grease for High speed			
High §	High Temp 260° C (500° F)	Y2 D9K3.6S6C3Y2		Martensitic stainless steel	FYH-SN Silicon nitride ceramic	Stainless steel Corrugated retainer	Grease fluorochemical			
Vacuum	Normal to High-temp Conditions Max 200° C (392° F)	ns Y2 D9K6S6Y2		Martensitic stainless steel	FYH-SN Silicon nitride ceramic	Stainless steel Corrugated retainer	Grease fluorochemical			
Vac	High-temp Max 400° C (752° F)	Y3	S6Y3	Martensitic stainless steel	FYH-SN Silicon nitride ceramic	Self-lubricating material				
n Resistance	Acid / alkali liquid or vapor atmosphere	Y7 Y7 hardening		_						
Corrosion	Water, pure water, high humidity	Y8	Y8	PEEK plastic	FYH-SN Silicon nitride ceramic	Fluororesin	_			
Clean	Normal temp - Mid temp	Y2	D9K6S6Y2	Martensitic stainless steel	FYH-SN Silicon nitride ceramic	Stainless steel Corrugated retainer	Grease fluorochemical			
Cle	High temp	Y3	S6Y3	Martensitic stainless steel	FYH-SN Silicon nitride ceramic	Self-lubricating material				

* If your application is not specified above or if you require different specifications, please use the attached form to detail your application and additional requests. Dimensional data subject to change without notice. Please confirm all dimensions and specifications before ordering.



Y7 type

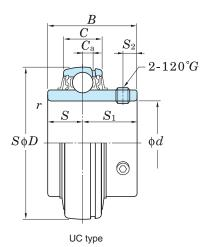


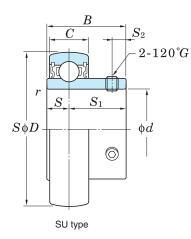
Deep Groove Ball Bearings	Bearing No. 6206ZZ	+	Bearing Suffix Code D9S6Y2

Y8 type

Т

			Feature	Example		
Seal	Slinger	Housing		Application		
Fluoroelastomer	Austenitic Stainless steel or Steel	Cast iron	Standard bearings operating in excessively high/low-temperature conditions, or in environments where liquids or gasses are present, require a great deal of maintenance and monitoring, and they are often subject to sudden failure. Ceraball bearings incorporating fluorinated grease (operating range: -60 to 260°C (-76 to 500°F)) allow for extended lubrication intervals and longer life.	Heat-resistant blower Spray granulating machine Press & rewinding light torque		
Fluoroelastomer	Austenitic	Cast iron (heat-resistant paint) or	When liquids or gasses are present in higher concentrations, standard bearings operating in temperatures above 180°C (356°F) can deteriorate from surface oxidation rather quickly. The Ceraball series can be incorporated into stainless	Food equipment		
_	Stainless steel	Stainless steel	steel bearings to prevent rapid corrosion. If the operating temperature exceeds 230°C (446°F) then seals are omitted and only slingers (Z-seal) are utilized.	Wash-down Heat treatment furnace With a low reactor Drying Furnace Glass Production Line		
-	Austenitic Stainless steel	Cast iron (heat-resistant paint) or Stainless steel	Standard bearings utilizing grease as a lubricant cannot function well above 260°C (500°F). FYH has developed a solid self-lubricating lubricant which can operate in temperatures over 450°C (842°F) particularly at lower RPM's > dn 5,000.			
Nitrile	Austenitic Stainless steel or Steel	Cast iron	High speed applications produce a great deal of centrifugal force which is further increased by standard steel balls. The specific gravity of the Ceraball is 3.2 which is less than half of a steel ball's specific gravity of 7.8. With about 40% of the load,	Heat-resistant blower		
Fluoroelastomer	Austenitic Stainless steel	Cast iron (heat-resistant paint) or Stainless steel	the effects of centrifugal force are reduced and the life of the Ceraball bearing is greatly extended.			
Fluoroelastomer	Austenitic Stainless steel	Cast iron (heat-resistant paint) or Stainless steel	When operating in a vacuum, base oils often evaporate from the grease and deterioration of the lubricant occurs. Because high-quality fluorinated grease is used, which is enclosed by fluorine seals within the ball path, this problem is eliminated. The Ceraball provides stable performance to 10 ⁵ Pa under normal atmospheric temperatures.	Vacuum Equipment		
_	Austenitic Stainless steel	Cast iron (heat-resistant paint) or Stainless steel	The self-lubricating solid lubrication system functions very well at a wide range of temperatures, and it is well-suited to vacuum-based machinery.	Sputtering system		
-	-	Stainless steel	For particularly strong solid, liquid, or vapor based acids and bases, FYH has adopted a separation hardened stainless steel for the inner and outer rings as well as the Y7 ceramic series that incorporates a special corrosion resistant ceramic ball originally developed by FYH.	Film / chemical production		
_	-	_	Where severe corrosion, metal abrasion, and rust are concerns, polyetheretherketone (PEEK) plastic inner and outer rings are employed as well as the Y8 ceramic series that incorporates a special corrosion resistant ceramic ball. It is usually used in the condition of a very light load.	Silicon wafer production Ultrapure water		
Fluoroelastomer	Austenitic Stainless steel	Cast iron (heat-resistant paint) or Stainless steel	Special contaminate-free environments require clean-operating components. Because it needs less grease, the Ceraball can meet these requirements and, through a wide range of temperatures, it releases much less debris than conventional bearings.	IC manufacturing-related		
-	Austenitic Stainless steel	Cast iron (heat-resistant paint) or Stainless steel	High-temperature applications requiring solid graphite lubricant may discharge only a small amount of graphite.	equipment Food Equipment		



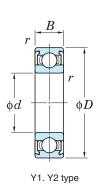


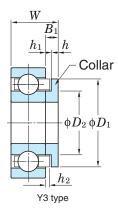
Bearing No.	Nominal bore diameter				D	imensio	ns (mm)				F	Productio	on Range	e
	d	D	С	В	S	S_1	r	C_{a}	S_2	G	Y1	Y2	Y3	Y 7
SU08	8	22	7	12	3.5	8.5	0.3	-	2.8	M3×0.35	0			
SU000	10	26	8	15	5	10	0.3	-	3	M3×0.35	O	\bigcirc		
SU001	12	28	8	15	5	10	0.3	-	3	M3×0.35	O	\bigcirc		
UC201X	12	40	13	27.4	11.5	15.9	1	3	4	M5×0.5		\bigcirc	\bigcirc	
UC201	12	47	16	31	12.7	18.3	1	4	5	M6×0.75	O			
SU002	15	32	9	16.5	5.5	11	0.3	-	3.3	M4×0.5	0	\bigcirc		
UC202X	15	40	13	27.4	11.5	15.9	1	3	4	M5×0.5		\bigcirc	\bigcirc	
UC202	15	47	16	31	12.7	18.3	1	4	5	M6×0.75	0			
SU003	17	35	10	17.5	6	11.5	0.3	-	3.3	M4×0.5	O	\bigcirc		
UC203X	17	40	13	27.4	11.5	15.9	1	3	4	M5×0.5		\bigcirc	\bigcirc	
UC203	17	47	16	31	12.7	18.3	1	4	5	M6×0.75	0			
SU004	20	42	12	21	7	14	0.6	_	4	M5×0.5	O	\bigcirc		
UC204	20	47	16	31	12.7	18.3	1.5	4	5	M6×0.75	O	\bigcirc	\bigcirc	\bigcirc
SU005	25	47	12	22	7	15	0.6	_	4.5	M5×0.5	0	\bigcirc		
UC205	25	52	17	34	14.3	19.7	1.5	3.5	5.5	M6×0.75	0	\bigcirc	\bigcirc	\bigcirc
SU006	30	55	13	24.5	7.5	17	1	-	5.5	M5×0.5	0	O		
UC206	30	62	19	38.1	15.9	22.2	1.5	4.5	6	M6×0.75	0	\bigcirc	\bigcirc	\bigcirc
UC207	35	72	20	42.9	17.5	25.4	2	4.5	6.5	M8×1	0	0	\bigcirc	
UC208	40	80	21	49.2	19	30.2	2	4.5	8	M8×1	0	\bigcirc	\bigcirc	\bigcirc
UC209	45	85	22	49.2	19	30.2	2	5	8	M8×1	0	0	O	
UC210	50	90	24	51.6	19	32.6	2	6	9	M10×1.25	0	\bigcirc	\bigcirc	
UC211	55	100	25	55.6	22.2	33.4	2.5	5.5	9	M10×1.25	0	0	0	
UC212	60	110	27	65.1	25.4	39.7	2.5	6	10.5	M10×1.25	0	\bigcirc	\bigcirc	
UC213	65	120	28	65.1	25.4	39.7	2.5	6.5	12	M12×1.5	0			
UC214	70	125	30	74.6	30.2	44.4	2.5	6	12	M12×1.5	O			
UC215	75	130	32	77.8	33.3	44.5	2.5	7	12	M12×1.5	0			
UC216	80	140	33	82.6	33.3	49.3	3	7.5	14	M12×1.5	0			
UC217	85	150	35	85.7	34.1	51.6	3	7.5	14	M12×1.5	0			
UC218	90	160	38	96	39.7	56.3	3	8	15	M12×1.5	0			

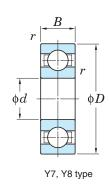
○: Stock model

Refer to the latest FYH general catalog for mounting configurations and additional housing options.

Dimensional data subject to change without notice. Please confirm all dimensions and specifications before ordering.







Bearing No.	Nominal bore diameter				Dir	nensions	3 (mm)					Produ	uction F	Range	
	d	D	В	r	h_2	D_1	D_2	h	B_1	W	Y1	Y2	Y3	¥7	Y8
608	8	22	7	0.3	1.18	17.7	12.1	3.0	4.6	11.6	*	0	O	*	*
6000	10	26	8	0.3	1.58	20.6	14.2	3.0	5.0	13.0	*	\bigcirc	\bigcirc	*	\bigcirc
6200	10	30	9	0.6	1.08	23.0	17.6	3.0	4.5	13.5	*	\bigcirc	\bigcirc	*	*
6001	12	28	8	0.3	1.58	23.3	17.2	3.0	5.1	13.1	*	\bigcirc	\bigcirc	*	\bigcirc
6201	12	32	10	0.6	1.18	25.5	18.5	3.0	4.7	14.7	*	\bigcirc	\bigcirc	*	*
6002	15	32	9	0.3	1.28	26.0	20.2	3.0	4.8	13.8	*	\bigcirc	\bigcirc	*	\bigcirc
6202	15	35	11	0.6	0.68	28.5	21.7	3.0	4.2	15.2	*	\bigcirc	\bigcirc	*	*
6003	17	35	10	0.3	0.78	29.0	23.5	3.0	4.3	14.3	*	\bigcirc	\bigcirc	*	\bigcirc
6203	17	40	12	0.6	1.07	32.6	24.9	3.0	4.6	16.6	*	\bigcirc	\bigcirc	*	*
6004	20	42	12	0.6	0.98	34.8	27.6	3.0	4.5	16.5	*	\bigcirc	\bigcirc	\bigcirc	\bigcirc
6204	20	47	14	1	0.37	39.0	29.5	3.0	3.9	17.9	*	\bigcirc	\bigcirc	\bigcirc	*
6005	25	47	12	0.6	0.88	39.5	31.7	3.0	4.5	16.5	*	\bigcirc	\bigcirc	\bigcirc	\bigcirc
6205	25	52	15	1	0.37	43.6	34.0	3.0	4.0	19.0	*	\bigcirc	\bigcirc	\bigcirc	*
6006	30	55	13	1	1.27	46.0	38.0	4.0	5.9	18.9	*	\bigcirc	\bigcirc	\bigcirc	*
6206	30	62	16	1	0.96	52.0	40.7	4.0	5.6	21.6	*	\bigcirc	\bigcirc	\bigcirc	*
6007	35	62	14	1	1.67	53.2	44.0	4.0	6.3	20.3	*	\bigcirc	\bigcirc	*	\bigcirc
6207	35	72	17	1.1	1.76	60.7	47.6	4.0	6.4	23.4	*	\bigcirc	\bigcirc	\bigcirc	*
6008	40	68	15	1	1.27	58.8	49.2	4.0	5.9	20.9	*	\bigcirc	\bigcirc	*	*
6208	40	80	18	1.1	2.15	66.8	52.9	4.0	6.8	24.8	*	\bigcirc	\bigcirc	\bigcirc	*
6009	45	75	16	1	1.57	64.5	54.5	4.0	6.3	22.3	*	\bigcirc	\bigcirc		*
6209	45	85	19	1.1	2.55	71.0	56.5	4.0	7.3	26.3	*	\bigcirc	\bigcirc		*
6010	50	80	16	1	1.27	58.8	49.2	4.0	5.9	21.9	*	\bigcirc	\bigcirc		*
6210	50	90	20	1.1	2.15	66.8	52.9	4.0	6.8	26.8	*	\bigcirc	\bigcirc		*
6211	55	100	21	1.5	3.34	86.5	70.4	4.0	8.2	29.2	*	\bigcirc	\bigcirc		
6212	60	110	22	1.5	6.64	95.0	77.7	4.0	11.5	33.5	*	*	*		

©:Stock model *: Contact FYH for availability.

Additional styles and sizes may be available including 6300, 6800, 6900, 600, 620, and thrust bearings. Contact FYH for availability.

Dimensional data subject to change without notice. Please confirm all dimensions and specifications before ordering.

Hybrid Bearing Units for Special Environments

Ceraball Bearing Selection Sheet



*Please use this sheet for your information to fax or copy.

Your Company	TEL
Division	FAX
Your Name	E-MAIL

Bearing's size and spec			Qty
Applications (Circle one or more)	High TempCorrosionHigh SpeedLight TorqueVacuumInsulationOthers ()Current Life of BearingsPeriod of Lubrication	Remarks	
Condition of Use	Revolutions	rpm Operational Ter	nperature Range
	Load	kgf	°C ~ °C
Atmospheres (Circle one or more)	water steam corrosive liquid corro others ()	sive gas dust	

	Distributor
FYH BEARING UNITS USA, INC.	
285 Industrial Drive Wauconda, Illinois 60084, USA TEL: 847-487-9111 FAX: 847-487-9222	
E-mail: sales@fyhusa.com	
NIPPON PILLOW BLOCK CO., LTD. HEAD OFFICE/Main Plant	
2306 Hirao Miharaku Sakai Osaka 587-0022 JAPAN TEL: 072-361-3752 FAX: 072-361-4173	
E-mail: info@fyhbearings.com exports@fyh.co.jp	
	fyhbearings.com

Reproduction of this catalog without written consent is strictly prohibited

Hybrid Bearing Units for Special Environments

Ceraball Bearing Selection Sheet



 $\ensuremath{\ast}\xspace{\mathsf{Please}}$ use this sheet for your information to fax or copy.

Your Company	TEL
Division	FAX
Your Name	E-MAIL

Bearing's size and spec		Qty
Applications (Circle one or more)	High TempCorrosionHigh SpeedLight TorqueVacuumInsulationOthers ()Current Life of BearingsPeriod of Lubrication	Remarks
Condition of Use	Revolutions rpr	Operational Temperature Range
	Load kg	°C ~ °C
Atmospheres (Circle one or more)	water steam corrosive liquid corrosive of others (gas dust

NIPPON PILLOW BLOCK CO., LTD. HEAD OFFICE/Main Plant 2306 Hirao Miharaku Sakai Osaka 587-0022 JAPAN TEL: 072-361-3752 FAX: 072-361-4173 E-mail: info@fyhbearings.com exports@fyh.co.jp		Distributor fyhbearings.com
Пер	roduction of this ca	talog without written consent is strictly prohibited 2010.05